SIEMENS

Data sheet 3RQ1200-2EW00



force-guided coupling relay in industrial enclosure 1 NO contact / 1 NC contact 24 V to 240 V AC/DC SIL 3 / PL e spring-loaded terminal (push-in)

product brand name	SIRIUS
product designation	force-guided coupling relay
design of the product	fail-safe up to SIL 3/PL e
product type designation	3RQ1
General technical data	O. C.
consumed active power	2 W
insulation voltage for overvoltage category III according to IEC	300 V
60664 with degree of pollution 3 rated value	***
degree of pollution	3
surge voltage resistance rated value	4 kV
protection class IP	IP20
shock resistance	
• according to IEC 60068-2-27	11g / 15 ms
vibration resistance	
according to IEC 60068-2-6	10 55 Hz: 0.35 mm
operating frequency maximum	360 1/h
switching behavior	monostable
mechanical service life (operating cycles) typical	10 000 000
thermal current of the switching element with contacts maximum	5 A
reference code according to IEC 81346-2	K
Substance Prohibitance (Date)	05/31/2018
Product Function	
suitability for operation device connector 3ZY12	No
Control circuit/ Control	
control supply voltage 1 at AC	
● at 50 Hz	24 240 V
• at 60 Hz	24 240 V
control supply voltage 1	
• at DC	24 240 V
operating range factor control supply voltage rated value at DC	
• initial value	0.7
• full-scale value	1.1
operating range factor control supply voltage rated value at AC at 50 Hz	
• initial value	0.85
• full-scale value	1.1
operating range factor control supply voltage rated value at AC at 60 Hz	
• initial value	0.85
full-scale value	1.1

ON-delay time	
• at AC maximum	50 ms
at DC maximum	50 ms
OFF-delay time	70 ms
product component plug-in socket	No
Short-circuit protection	
design of the fuse link for short-circuit protection of the auxiliary	NO: fuse gL/gG: 6 A; NC: fuse gL/gG: 4 A
switch required	
Auxiliary circuit	
material of switching contacts	AgNi + Au flash
number of NC contacts for auxiliary contacts	1
number of NO contacts for auxiliary contacts	1
number of CO contacts for auxiliary contacts	0
type of voltage	AC/DC
ampacity of the output relay at AC-15	
● at 250 V at 50/60 Hz	2 A
ampacity of the output relay at DC-13	
• at 24 V	2 A
● at 125 V	0.2 A
• at 250 V	0.1 A
Electromagnetic compatibility	
EMC emitted interference according to IEC 60947-1	ambience A (industrial sector)
EMC immunity according to IEC 60947-1	corresponds to degree of severity 3
conducted interference	
 due to burst according to IEC 61000-4-4 	2 kV
 due to conductor-earth surge according to IEC 61000-4-5 	2 kV (line to ground)
 due to conductor-conductor surge according to IEC 61000-4-5 	1 kV (line to line)
field-based interference according to IEC 61000-4-3	10 V/m
electrostatic discharge according to IEC 61000-4-2	4 kV contact discharging, 8 kV air discharging
Safety related data	
Safety Integrity Level (SIL) according to IEC 61508	3
SIL Claim Limit (subsystem) according to EN 62061	3
performance level (PL) according to EN ISO 13849-1	е
PFHD	
 with high demand rate according to IEC 61508 	5E-10 1/h
 with low demand rate according to IEC 61508 	8E-7 1/h
hardware fault tolerance according to IEC 61508	1
electromagnetic compatibility	IEC 60947-1 / IEC 61000-6-2 / IEC 61000-6-4
Connections/ Terminals	
product component removable terminal for auxiliary and control circuit	Yes
type of electrical connection	spring-loaded terminal (push-in)
wire length at DC maximum	2 000 m
type of connectable conductor cross-sections	2000 117
• solid	0.5 4 mm²
finely stranded with core end processing	0.5 4 mm²
for AWG cables solid	20 12
connectable conductor cross-section	
• solid	0.5 4 mm²
finely stranded with core end processing	2.5 mm ²
finely stranded without core end processing	0.5 mm ²
AWG number as coded connectable conductor cross	
section	
	12 20
• solid	12 20
solid stranded	12 20
• stranded	12 20
stranded stripped length of the cable for auxiliary and control contacts	12 20
stranded stripped length of the cable for auxiliary and control contacts Installation/ mounting/ dimensions	12 20 10 mm
stranded stripped length of the cable for auxiliary and control contacts Installation/ mounting/ dimensions mounting position	12 20 10 mm

depth	90 mm	
Ambient conditions		
installation altitude at height above sea level maximum	2 000 m	
ambient temperature		
 during operation 	-25 +60 °C	
 during storage 	-40 +80 °C	
during transport	-40 +80 °C	
relative humidity during operation	10 95 %	
Cortificatos/ approvals		

Certificates/ approvals

General Product Approval



Confirmation









EMC Declaration of Conformity Marine / Shipping other Railway









<u>Confirmation</u> <u>Confirmation</u>

Further information

Siemens has decided to exit the Russian market (see here).

https://press.siemens.com/global/en/pressrelease/siemens-wind-down-russian-business

Siemens is working on the renewal of the current EAC certificates.

Please contact your local Siemens office on the status of validity of the EAC certification if you intend to import or offer to supply these products to an EAC relevant market (other than the sanctioned EAEU member states Russia or Belarus).

Information on the packaging

https://support.industry.siemens.com/cs/ww/en/view/109813875

Information- and Downloadcenter (Catalogs, Brochures,...)

https://www.siemens.com/ic10

Industry Mall (Online ordering system)

https://mall.industry.siemens.com/mall/en/en/Catalog/product?mlfb=3RQ1200-2EW00

Cax online generator

http://support.automation.siemens.com/WW/CAXorder/default.aspx?lang=en&mlfb=3RQ1200-2EW00

Service&Support (Manuals, Certificates, Characteristics, FAQs,...)

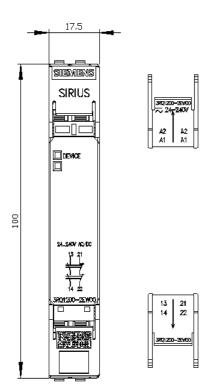
https://support.industry.siemens.com/cs/ww/en/ps/3RQ1200-2EW00

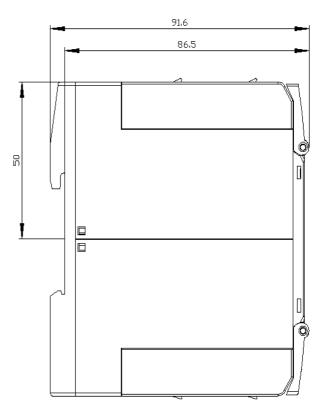
Image database (product images, 2D dimension drawings, 3D models, device circuit diagrams, EPLAN macros, ...)

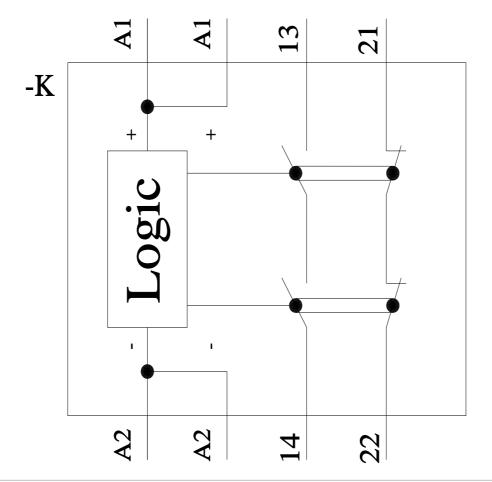
http://www.automation.siemens.com/bilddb/cax_de.aspx?mlfb=3RQ1200-2EW00&lang=en

Characteristic: Derating

https://support.industry.siemens.com/cs/ww/en/ps/3RQ1200-2EW00/manual







last modified: 11/21/2022 🖸