

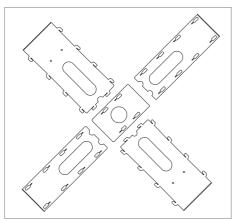
 $\Lambda$ 

This document contains installation instructions for the Metal Base. Please always refer to our website for the most up-to-date and complete manual for the product. www.alfen.com/en/downloads.

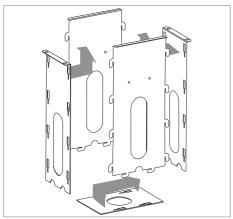
The Metal Base is a compact and lightweight option to secure the mounting pole in place.

This manual describes the installation of the Metal Base compatible with all floor based and pole mounted ACE charging stations.

Material	S250GD+ZM
Finishing	Magnelis
Color	Bare metal
Dimension product (assembled)	598x315x204 mm
Dimension package	620x350x50 mm
Total weight	Ca. 7,9 kg



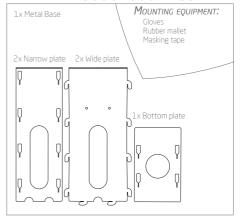
1. Identify all the parts.



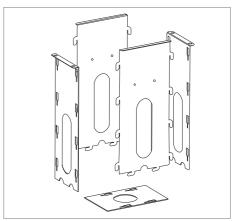
 Attach all the narrow to the wide parts first. Attach the bottom plate last. Apply masking tape over the threaded holes to prevent dirt from entering.

## METAL BASE

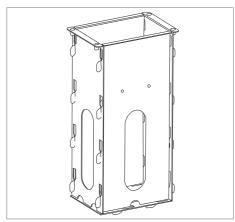
ART. NR. 803828601-ICU



Package contents



2. Placement overview.



Assembling completed.