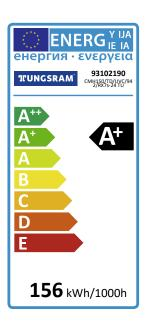
TUNGSRAM

Innovation is our heritage EST. 1896







93102190



83 lumens/watt

ConstantColor™ CMH Double Ended CMH150/TD/UVC/942/RX7s-24 TU

Product information

There is a variety of **ConstantColor™ CMH lamp** configurations which extends the opportunities for luminaires design and light distribution. Low wattage double ended lamps can be used transversely for wide beam floodlighting. GE has got unique range from 35W to 150W. 35W allows energy saving in wall-wash fixtures.

Application areas







ConstantColor™ CMH Double Ended

CMH150/TD/UVC/942/RX7s-24 TU 93102190

Product data

Product Code	93102190
Light Center Length [mm]	66
Bulb Shape	Double Ended
Bulb Finish	Clear
Maximum Overall Length [mm]	135.4
Net weight per piece [g]	33
Gross weight per piece [g]	68
Operating position	H45 - Horiz 45 degrees
Mercury Content [mg]	8.45
UV radiance	Exempt
Brand	Tungsram
Cap/Base	Rx7s

Performance data

942
13650
155.26
83
96.7
A+
0.37
0.37
4000
12500
90



ConstantColor™ CMH Double Ended CMH150/TD/UVC/942/RX7s-24 TU

93102190

Electrical data

Rated power [W]	141.1
Lamp Current [A]	1.8
Design Ambient Temperature [°C]	25
Run-up time (sec)	240
Hot restart time (sec)	900
Dimming Capability	Yes
Ballast Required	Yes
Nominal power [W]	150
Nominal lamp voltage [V]	96

Logistic data

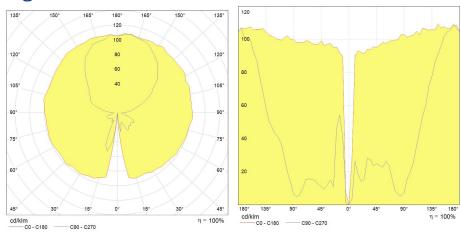
DUN Code	15994100017162
EAN Code	5994100017165
Pack Quantity	12
Layer quantity	408 EUR, 540 UK
Layer quantity EUR	408
Layer quantity UK	540
Pallet quantity EUR (PC)	1632
Pallet quantity UK (PC)	2160
Outer case size	176 x 136 x 218 (mm)
Product status	Available



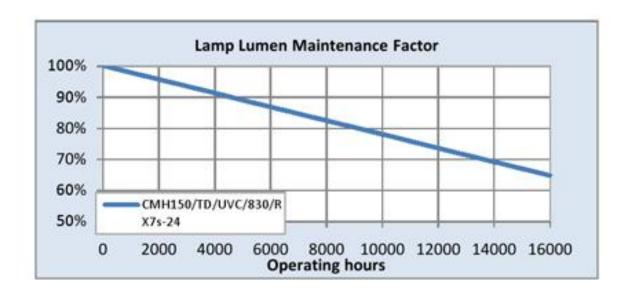
ConstantColor™ CMH Double Ended

CMH150/TD/UVC/942/RX7s-24 TU 93102190

Light distribution



Lumen maintenance data

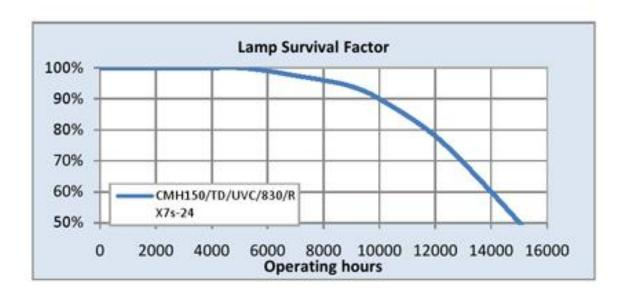




ConstantColor™ CMH Double Ended

CMH150/TD/UVC/942/RX7s-24 TU 93102190

Survival data



Downloads & Links

Go to the catalog site (HTTP)

Photometry (IES)

Product datasheet (PDF)

High-res images / Technical drawings (HTTP)