

Distribution Cabinets K0 and K1





© Nestor Cables Ltd. 2021. 19.1.2021



Technical Specification
Distribution Cabinets KO and K1

Introduction

Street distribution cabinet with a possibility to mount another cabinet inside. The cabinet is used as a splice cabinet or as a protective cabinet with splice cabinet or cross-connection cabinet mounted inside.

Features

- Distribution cabinet for outdoor use with a stand
- Universal design and suitable for multiple applications
- Basic assemblies
 - LV1621 K0 Street distribution cabinet with a stand, height 850 mm
 - Integrated stand
 - LV2387 K1 Street distribution cabinet with a stand, height 850 mm
 - Removable stand
 - LV1334 K1 Street distribution cabinet with a stand, height 1200 mm
 - Removable stand
- The outer parts of the cabinets are galvanized and powder-painted steel plate
 - o Colour RAL 7008
- It is possible to use a lock on the cabinet door
 - Compatible with Abloy CL100 locks
 - The lock is not included in the basic assembly
- User-friendly and robust design
 - Dust-proof construction
 - Mounting points for another cabinet inside
 - Removable cover plates on the front
 - Horizontal mounting bars for incoming cables
 - A latch and a protective cover for lock

Dimensions

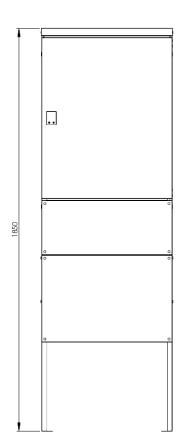
•	K0 cabinet,	850mm	1850	(H) x 604	(W) x 351	(D)) mm
---	-------------	-------	------	----	---------	----	---------	-----	------

K1 cabinet, 850mm
 1855 (H) x 855 (W) x 365 (D) mm

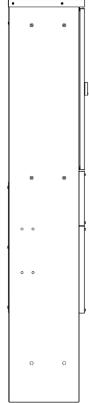
K1 cabinet, 1200mm
 2205 (H) x 855 (W) x 365 (D) mm

© Nestor Cables Ltd. 2021. 19.1.2021

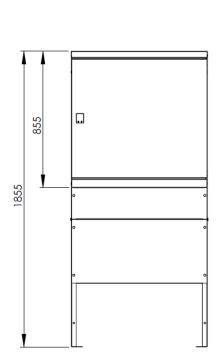


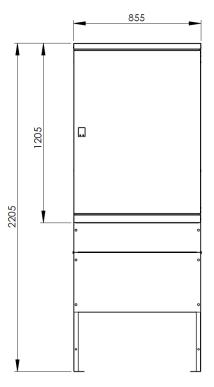


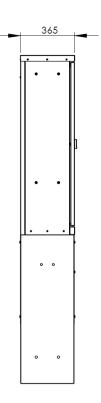




20210119/ML/01 Page 3 of 4







© Nestor Cables Ltd. 2021.

19.1.2021





Optional accessories





LV1267 NC-320 Splice Cabinet

LV2047 NC-326 Splice Cabinet





LV1266 NC-315 Cross-Connection Cabinet

LV1653 NC-350 Cross-Connection Cabinet

© Nestor Cables Ltd. 2021. 19.1.2021