
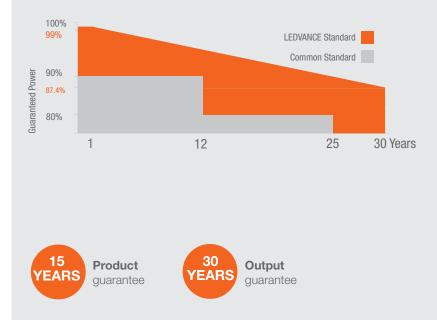
# LEDVANCE.COM





# M410~430N54LM-SF-F3

# 108CELLS HALF-CUT Mono N-TOPCon PV Module Silver Frame





**Excellent Cell Efficiency** Super multi Bus Bar technology increases the efficiency of the modules



### Resistance to power degradation

Resistance to power degradation caused by Potential-Induced Degradation PID effect, thanks to strict quality control in the module production process and other subassemblies



## Better Weak Illumination Response

More power output in weak light conditions, such as haze, clouds and early morning



#### Adapted to harsh outdoor environments

Resistant to harsh environments such as salt, ammonia, sand, high temperatures and high humidity environments



## Highest production standards

Guarantees of operational reliability and quality module implementations go far beyond requirements specified in certificates




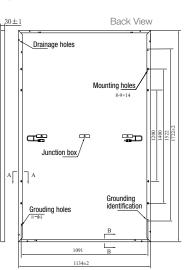
SMBE

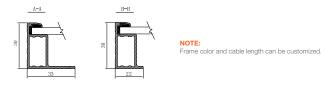
IEC 61215: Design suitability and type approval IEC 61730: Safety qualification IEC 61701: Salt mist corrosion testing IEC 62716: Ammonia corrosion testing IEC 60068: Environmental testing: Dust and sand

With subsidiaries in more than 50 countries and business activities in over 150 countries, LEDVANCE is committed to supplying reliable and durable PV products to customers to create together a greener planet.

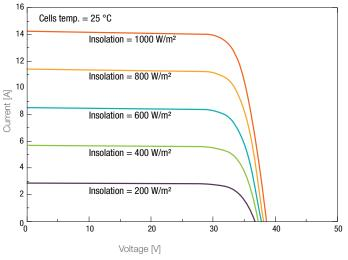
#### Dimensions of PV module (mm)

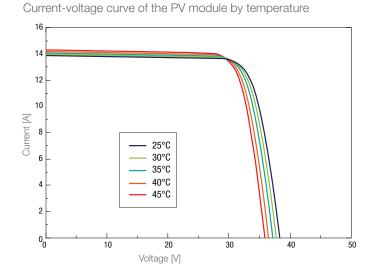












Power Level	410	415	420	425	430
Nominal power Watt P <sub>max</sub> (Wp)	410	415	420	425	430
Maximum power voltage V <sub>mpp</sub> (V)	31.14	31.33	31.51	31.70	31.88
Maximum power current Impp (A)	13.17	13.25	13.33	13.41	13.49
Open circuit voltage V₀c (V)	37.70	37.89	38.08	38.26	38.44
Short circuit current I <sub>sc</sub> (A)	13.92	14.00	14.08	14.16	14.24
Module efficiency n(%)	20.99	21.25	21.50	21.76	22.02

Measuring tolerance: ±3%

ELECTRICAL CHARACTERISTIC   NMOT <sup>2)</sup>					
Power Level	410	415	420	425	430
Maximum power P <sub>max</sub> (Wp)	308	312	316	320	323
Maximum power voltage $V_{mpp}(V)$	29.03	29.22	29.37	29.55	29.61
Maximum power current Impp (A)	10.61	10.68	10.76	10.83	10.91
Open circuit voltage V <sub>oc</sub> (V)	35.81	36.00	36.17	36.35	36.53
Short circuit current I <sub>sc</sub> (A)	11.24	11.30	11.37	11.43	11.50

Measuring tolerance: ±3%

WORKING CONDITIONS	
Maximum system voltage	1500 V DC
Operating temperature	-40°C~+85°C
Operating humidity	5~85%
Maximum series fuse	25 A
Front/Rear side load	5400 Pa / 2400 Pa

MECHANICAL DATA	
Solar cells	Mono N-type
Number of cells	108 (6x18) pcs
Size of cells	182 x 91 mm
Module dimension	1722 x 1134 x 30 mm
Frame color	SF – silver
Weight	20.2±1 kg
Glass	3.2 mm tempered glass, anti-reflective coating
Type of frame	Anodized aluminum alloy
Junction box	IP68, 3 diodes
Cables	4 mm <sup>2</sup> , 300 mm or 1200 mm
Connectors	Stäubli MC4 EV0 2

#### **TEMPERATURE RATINGS**

NMOT	44±2 °C
Temperature coefficient of $P_{max}$	-0.30% / °C
Temperature coefficient of $V_{oc}$	-0.25% / °C
Temperature coefficient of $I_{sc}$	0.046% / °C

PACKAGING CONFIGURATION	V
Piece / Box	36
Size of packing	1790 x 1140 x 1275 mm
Weight of packing	772 kg
Piece / Container (40'HC)	936

#### FOOTNOTES:

StC (Standard Test Conditions): 1000W/m<sup>2</sup> solar irradiance, cell temperature 25°C, AM 1.5G
NMOT (nominal cell operating temperature): insolation 800W/m<sup>2</sup>, ambient temperature 20°C, AM 1.5G, wind speed 1m/s

#### CAUTION:

CAUTION: - Do not connect two or more strings of modules to one fuse. - The electrical data in this product sheet does not refer to a single module and is not part of the offer, it is used to compare different types of modules only. - Due to continuous technical innovation, development and product improvement, technical data contained in this product sheet is subject to change at any time without notice and may not be the basis for any damage claims.

