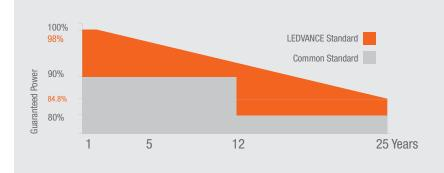




M385~405P54LM-BB-F3 108CELLS HALF-CUT Monocrystalline PERC PV Module Full Black

















Resistance to power degradation

Resistance to power degradation caused by Potential-Induced Degradation PID effect, thanks to strict quality control in the module production process and other subassemblies



Better Weak Illumination Response

More power output in weak light conditions, such as haze, clouds and early morning



Adapted to harsh outdoor environments

Resistant to harsh environments such as salt, ammonia, sand, high temperatures and high humidity environments



Highest production standards

Guarantees of operational reliability and quality module implementations go far beyond requirements specified in certificates

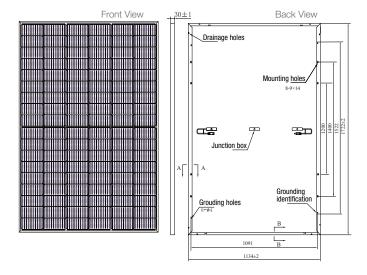


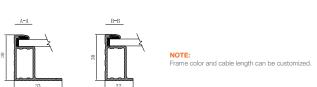


IEC 61215: Design suitability and type approval IEC 61730: Safety qualification IEC 61701: Salt mist corrosion testing IEC 62716: Ammonia corrosion testing IEC 60068: Environmental testing: Dust and sand

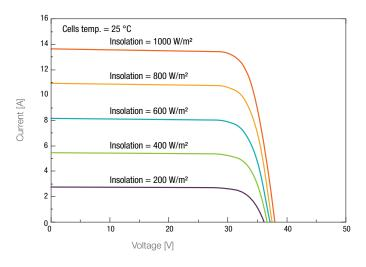
With subsidiaries in more than 50 countries and business activities in over 150 countries, LEDVANCE is committed to supplying reliable and durable PV products to customers to create together a greener planet.

Dimensions of PV module (mm)

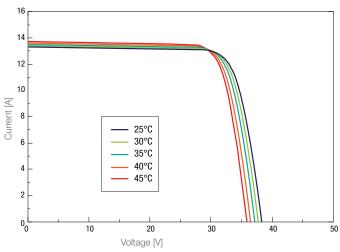




Current-voltage curve of the module by different insolation



Current-voltage curve of the PV module by temperature



ELECTRICAL CHARACTERISTIC STC 1)					
Power Level	385	390	395	400	405
Nominal power Watt P _{max} (Wp)	385	390	395	400	405
Maximum power voltage V _{mpp} (V)	30.32	30.57	30.82	31.04	31.25
Maximum power current I _{mpp} (A)	12.70	12.76	12.82	12.89	12.96
Open circuit voltage $V_{\infty}(V)$	36.27	36.52	36.77	36.99	37.21
Short circuit current I _{sc} (A)	13.43	13.49	13.55	13.62	13.69
Module efficiency η(%)	19.71	19.97	20.22	20.48	20.74

Measuring tolerance: ±3%

ELECTRICAL CHARACTERISTIC NMOT 2)					
Power Level	385	390	395	400	405
Maximum power P _{max} (Wp)	291	295	299	303	307
$Maximum\ power\ voltage\ V_{mpp}(V)$	28.01	28.26	28.51	28.73	28.94
Maximum power current I _{mpp} (A)	10.39	10.44	10.49	10.55	10.61
Open circuit voltage V _{oc} (V)	33.74	33.97	34.20	34.41	34.61
Short circuit current I _{sc} (A)	10.99	11.04	11.09	11.15	11.20

Measuring tolerance: ±3%

WORKING CONDITIONS	
Maximum system voltage	1500 V DC
Operating temperature	-40°C~+85°C
Operating humidity	5~85%
Maximum series fuse	25 A
Front/Rear side load	5400 Pa / 2400 Pa

MECHANICAL DATA	
Solar cells	Mono PERC
Number of cells	108 (6x18) pcs
Size of cells	182 x 91 mm
Module dimension	1722 x 1134 x 30 mm
Color	BB – full black
Weight	20.2±1 kg
Glass	3.2 mm tempered glass, anti-reflective coating
Type of frame	Anodized aluminum alloy
Junction box	IP68, 3 diodes
Cables	4 mm ² , 300 mm or 1200 mm
Connectors	Stäubli MC4 EVO 2

TEMPERATURE RATINGS	
NMOT	44±2 °C
Temperature coefficient of P _{max}	-0.35% / °C
Temperature coefficient of V₀c	-0.275% / °C
Temperature coefficient of I _{sc}	0.05% / °C

PACKAGING CONFIGURATION	N
Piece / Box	36
Size of packing	1790 x 1140 x 1275 mm
Weight of packing	772 kg
Piece / Container (40'HC)	936

FOOTNOTES:

STC (Standard Test Conditions): 1000W/m² solar irradiance, cell temperature 25°C, AM 1.5G
 NIMOT (nominal cell operating temperature): insolation 800W/m², ambient temperature 20°C, AM 1.5G, wind speed 1m/s

- CAUTION:

 Do not connect two or more strings of modules to one fuse.

 The electrical data in this product sheet does not refer to a single module and is not part of the offer, it is used to compare different types of modules only.

 Due to continuous technical innovation, development and product improvement, technical data contained in this product sheet is subject to change at any time without notice and may not be the basis for any damage claims.