

61 100 001 - **1**



Impulse switch with integrated relay function ESR61NP-230V+UC

Only skilled electricians may install this electrical equipment otherwise there is the risk of fire or electric shock!

Temperature at mounting location:

-20°C up to +50°C.

Storage temperature: -25°C up to +70°C. Relative humidity:

annual average value <75%.

1 NO contact not potential free 10 A/250 V AC. Incandescent lamp load up to 2000 W. Off delay impulse switch with switch-off early warning and pushbutton permanent light switchable. Standby loss 0.7 watt only.

For installation.

45 mm long, 45 mm wide, 18 mm deep.

Zero passage switching to protect contacts and lamps. This prolongs in particular the lifetime of energy saving lamps.

State-of-the-art hybrid technology combines advantages of nonwearing electronic control with high capacity of special relays.

By using a bistable relay coil power loss and heating is avoided even in the on mode.

The switched consumer may not be connected to the mains before the short automatic synchronisation after installation has terminated.

Control voltage 230 V. In addition electrically isolated universal control voltage from 8 to 230 V UC. Supply voltage and switching voltage 230 V.

Very low switching noise. Variable time range up to 120 minutes in the function ESV. At the control input ⊕ pushbuttons with a glow lamp current up to 50 mA can be connected.

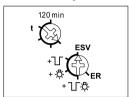
In case of a power failure the system is disconnected in a preset sequence.

If the timing period is set to minimum in the function **ESV**, the release delay is switched

off. The standard impulse switch function ES is then set.

The function **ER** is selectable. If the function ER is selected a glow lamp current is not permitted. Only the control input A1-A2 should be used. **By using a bistable relay coil power loss and heating is avoided even in the on mode.**

Function rotary switches

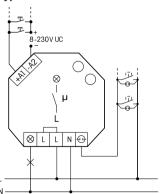


If switch-off early warning function ☐ is switched on, the light starts flickering approx. 30 seconds before time-out. This is repeated three times at decreasing time intervals.

If the permanent light function 3 is switched on, the function can be activated by pressing the pushbutton for longer than 1 second. This function switches off automatically after 2 hours or by pressing the pushbutton for longer than 2 seconds.

If both switch-off early warning function and permanent light by pushbutton \(\subseteq \frac{1}{2} \) are set, the switch-off early warning function is activated before switching off the permanent light.

Typical connection



Tecnical data

	-			
Control voltag	jes	230 V a	and 82	30 V UC
Rated switchi	ng capac	ity	10 A/2	50 V AC
Incandescent lamp and halogen lamp load ¹⁾ 230 V				2000 W
Fluorescent la KVG* in lead-l non compens	ag or	with		1000 VA
Fluorescent la shunt-compe				500 VA
Compact fluor EVG* and ene				15x7 W 0x20 W
	Control p			
\otimes		La	mp con	nection
A1-A2	Un	iversal		voltage 30 V UC

- Standby loss (activ power)

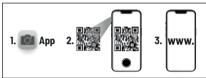
 For lamps with 150W max.
- * EVG = electronic ballast units; KVG = conventional ballast units

Manuals and documents in further languages:



http://eltako.com/redirect/ ESR61NP-230V*UC

0.7W



Must be kept for later use!

Eltako GmbH

D-70736 Fellbach

Technical Support English:

+49 711 943 500 25

eltako.com

39/2023 Subject to change without notice.